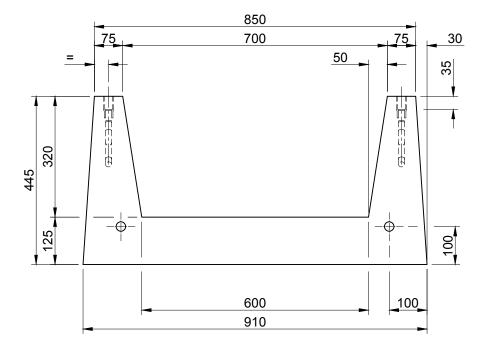
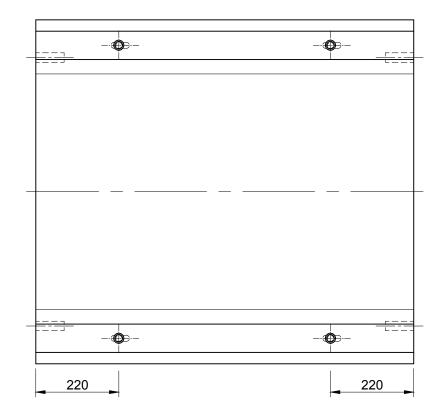
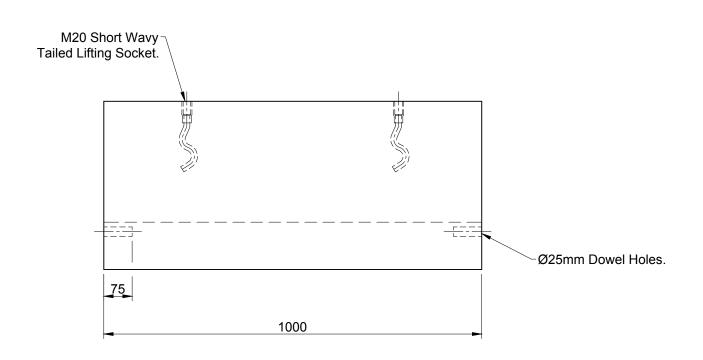
- 50N/mm<sup>2</sup> Concrete.
- Channels reinforced with 12mm bar at 200mm centres.
- Two dowel holes cast in each end Ø25mm.
- Surround in min. 200mm concrete if heavy / medium traffic loading, 100 150mm surround for light traffic although suggest engineer to local confirm ground conditions.
- No problem with modifying units on site; for example drilling and fixing brackets, core drilling to take plastic pipes, cutting and re-casting for corners and flat ends.
- Sikaflex 11fc recommended for sealing the joints (if required)
- 3mm neoprene recommended as a gasket between lid and channels in heavily trafficked areas.







Weight: 430kg Approx.

L											
											TITLE
Ī											Channel Section 600 x 320 (Internal)
ŀ											1000 x 910 x 445
											Elite Product Code : 1603
						0	21.04.16	For Information.	CTC	RMD	1 - (O) - 1 - 1 DRN CTC LCHKD DMD DATE 21 04 16
[	REV	DATE	REASON FOR ISSUE	DRN	APP	REV	DATE	REASON FOR ISSUE	DRN	APP	THE DRIVER CTC CHAN RIVID DATE 21-04-10

1000 × 010 × 445	ELITE PRECAST CONCRETE LTD HALESFIELD 9, TELFORD SHROPSHIRE TF7 4QW
------------------	---

SIZE A3 SCALE 1:10

